Broadcasting Trends in the USA

March 2025 Update

By Robert P. Seidel Former CBS VP Engineering & Advanced Technology, Former President SMPTE, Former Chairman Engineering & Technology Emmy® Committee National Academy of Arts and Sciences, Operating Partner- Lakewood Advisors LLC

Broadcasting Trends in the USA

- Streaming growth has intersected with Pandemic related demand, thereby accelerating the rise of a subscription economy and disrupting linear TV. Going forward, successful video services must meet consumer needs for high speed access, attractive / predictive User Interface, availability of broad premium content libraries and live sports, on any device, at any time, and in any location.
- □ In order to compete in the global streaming market, content producers and distributors are looking to mergers, acquisitions and Joint Ventures to reach a scale of more than 200 million subscribers. This scale is necessary to compete with Netflix, Amazon Prime, and Disney+ on a global basis.
- 99% of all U.S. households have access to a high-speed internet service.
- Local Over-The-Air (OTA) Group Broadcasters are also entering the direct to consumer streaming market with Services such as, Zeam, STIRR, Quest, and Local Now.

Broadcasting Trends in the USA

- Streaming Trends
- FAST Channels
- Decline of Pay TV (Cable TV and Satellite TV)
- IP Production
- ATSC 3.0
- HDR
- Artificial Intelligence-Al

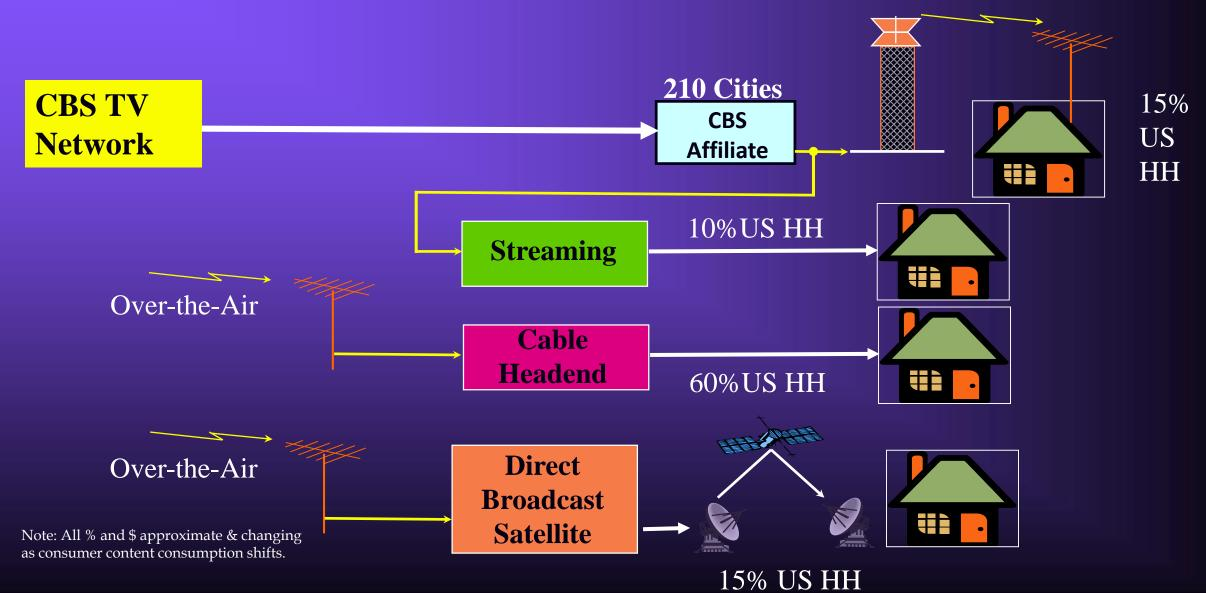
Steaming Definition of Terms

- **AVOD-Advertiser Video-On-Demand.**
- **SVOD-Subscription Video-On-Demand.**
- **FAST-Free Advertiser-supported Streaming TV.**
- Identical Ad load If OTT viewing is to be added to Over-the-Air(OTA) viewing numbers, then the commercials must be identical.
- Targeted Ads- Inserted Ads are based on geo-graphic location, age , sex, or other demo-graphic data.
- Audio Watermarking- Audio signals that are <u>not</u> detectable by the human ear, but can be detected by audience measurement meters to identify date, time and source of the content (Source IDentifcation -SID).
- **ID3 tags are the same data as contained in Audio Watermarks, but sent separately from the audio/video signal.** The same data format is used by i-Tunes to identify song title, musician, duration, etc.

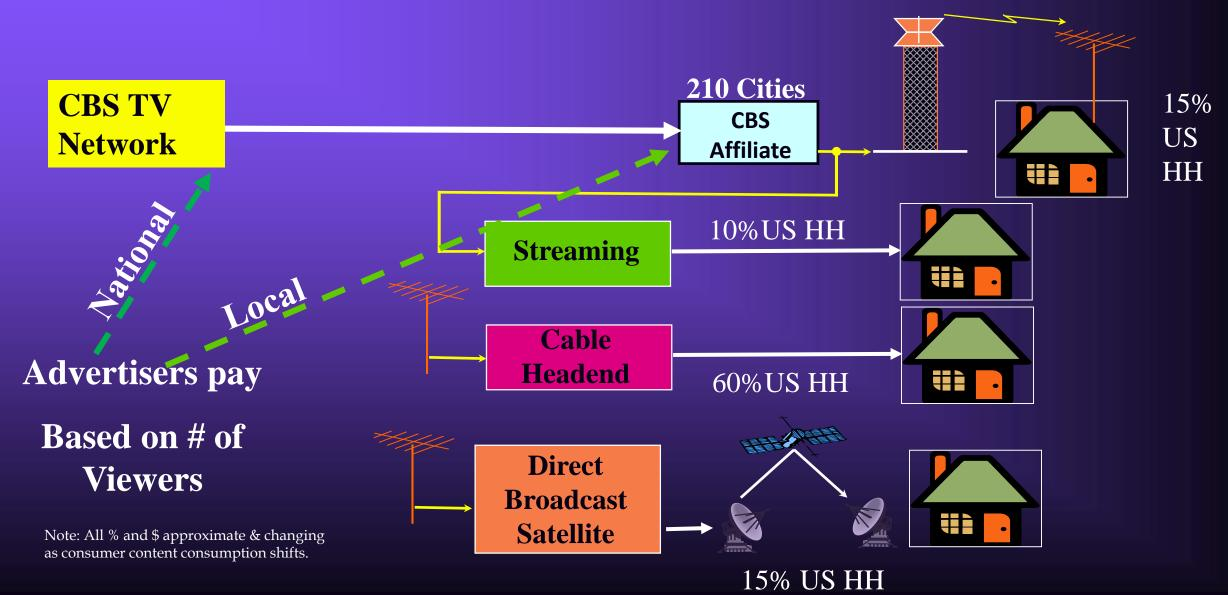
Broadcast TV Revenue Sources

- **1.** Advertising (National and Local).
- 2. Retransmission (Payments to Broadcasters, for use of their signal, from Cable and Satellite providers).
- **3.** Subscription (Direct to Consumer streaming).

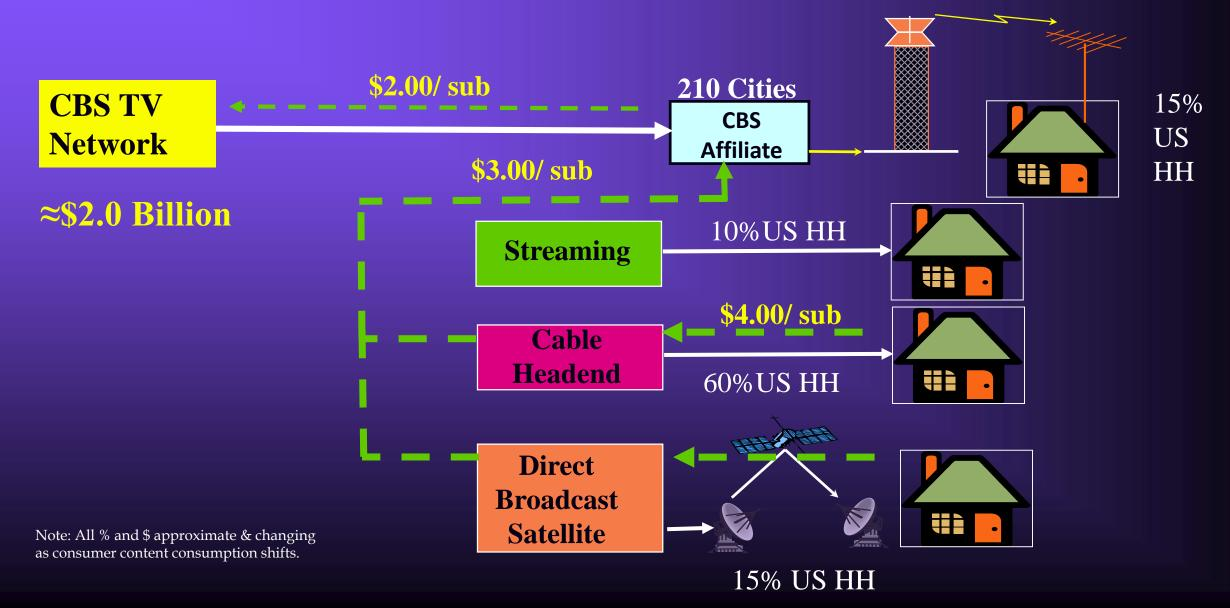
Typical Broadcast Signal Flow



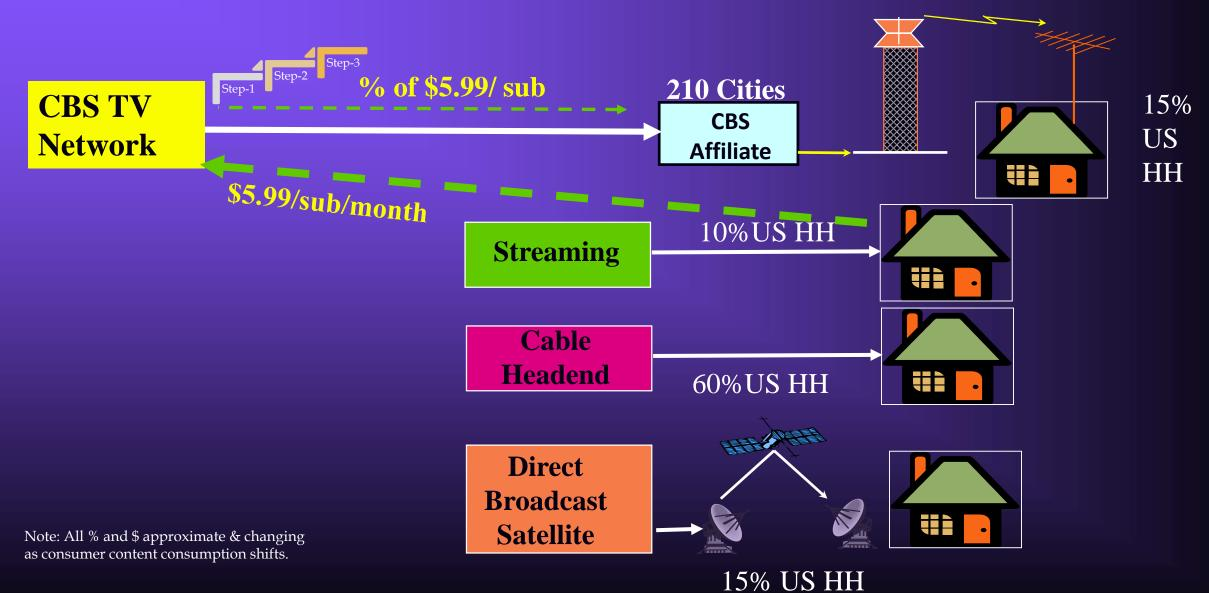
"Advertising" Cash \$ Flow



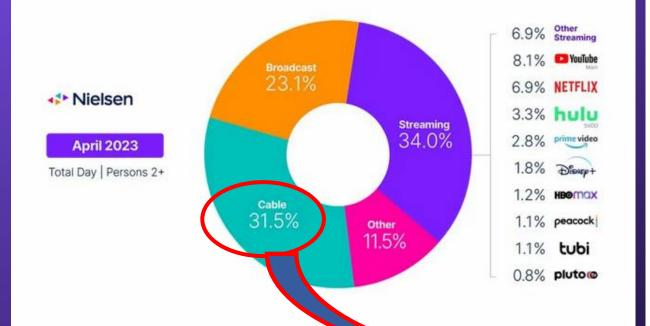
"Retransmission" Cash **\$** Flow

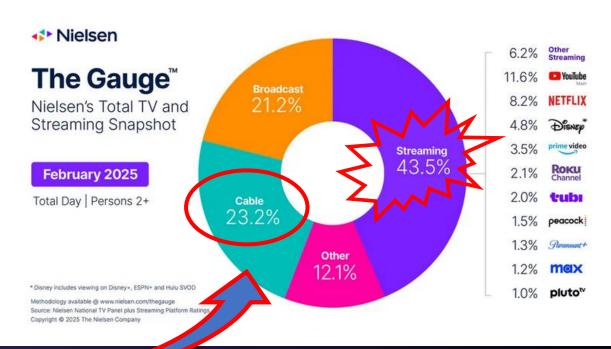


"Streaming" Cash \$ Flow



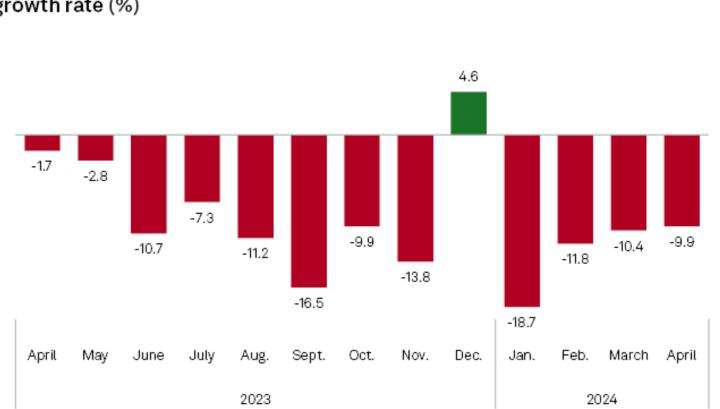
Per Nielsen's, "The Gauge", as of Feb 2025, Streaming reached an all time high. 43.5 % of US TV viewers are now watching streaming services, while Cable declined to 23.2 % and the Broadcast channels are viewed by 21.2% of consumers.







Broadcast Viewing Continues to Decline



Combined Nielsen average prime-time C3 broadcast network ratings YOY growth rate (%)

Data compiled May 2024.

Combined ratings of ABC, CBS, The CW, Fox, Ion, NBC, Estrella TV, Telemundo, Univision and UniMas.

Portions of the data contained herein are @ 2024 Nielsen Media Research Inc.

Unauthorized use of this copyrighted material is expressly prohibited.

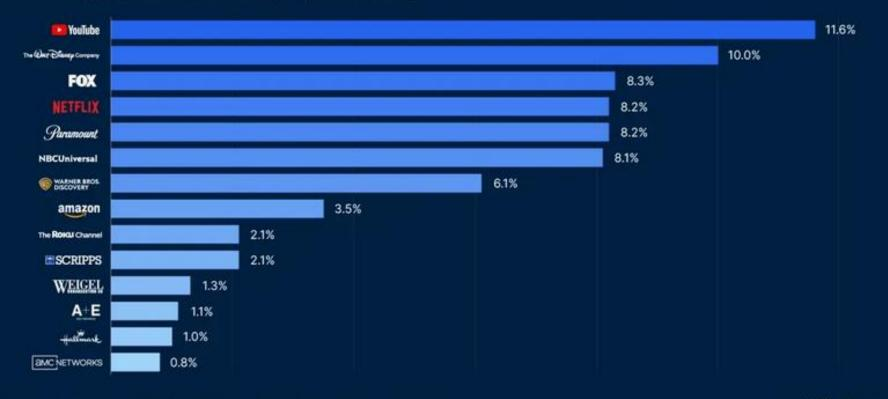
Sources: Nielsen; S&P Global Market Intelligence Kagan estimates.

© 2024 S&P Global.

□ YouTube hit record share of monthly TV viewing.

The Media Distributor Gauge

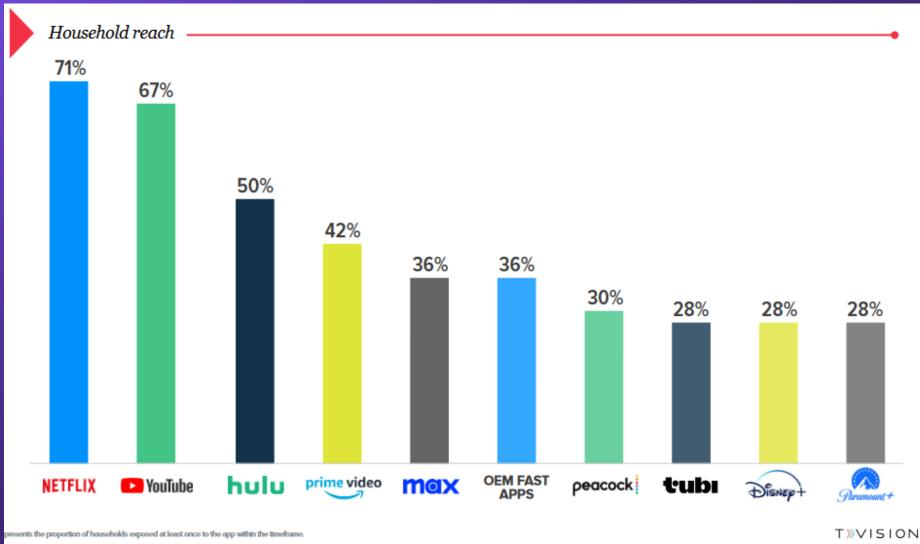
Nielsen's aggregated view of total TV usage by media company



Source: Nelsen NPOWER. Shares based on Total Day and Persons 2+ viewing minutes to all media distributor national subsidiaries. Viewing to local stations or syndicators is reflected in the appropriate broadcast affiliate or cable network. Copyright @ 2025 The Nielsen Company. Nielsen

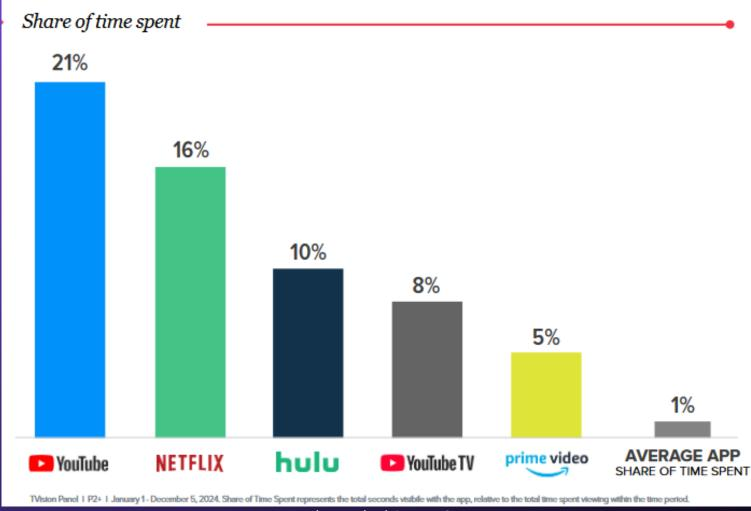
February 2025

Two thirds of American households viewed Netflix and YouTube in 2024.

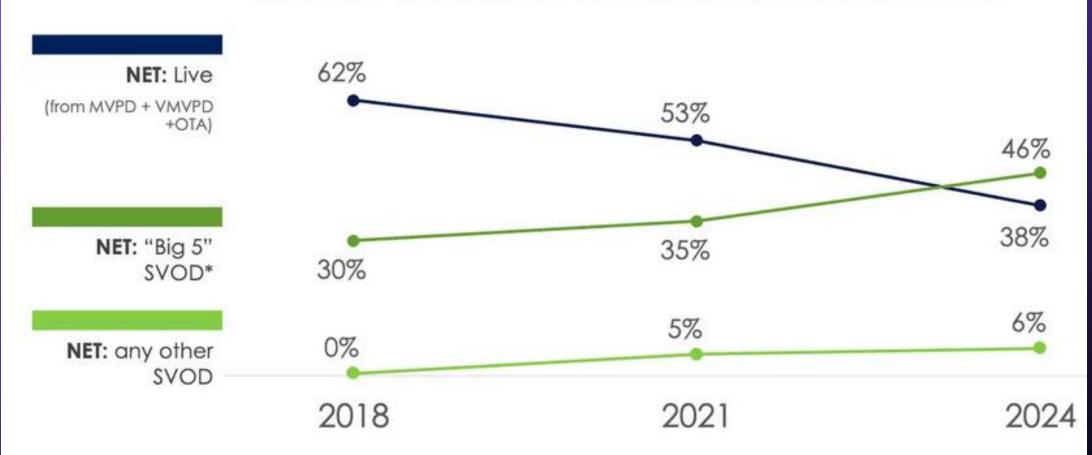


Lakewood Advisors LLC

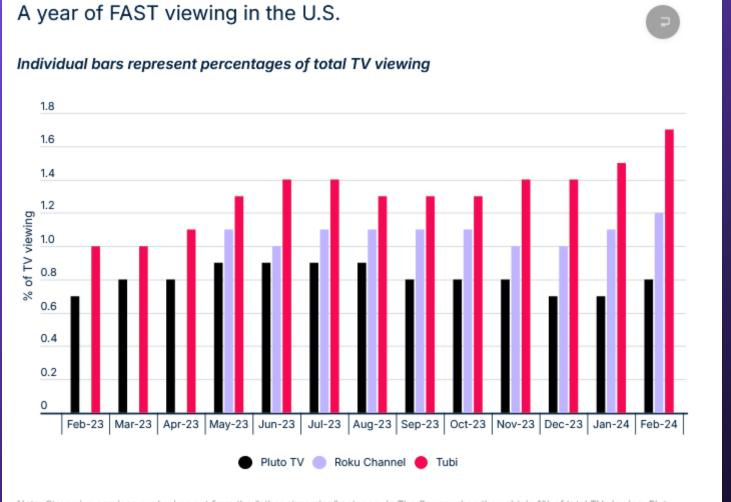
❑ Viewers spent more time watching YouTube than any other app in 2024. The two Google properties — YouTube and YouTubeTV combined to capture almost 30% of all streaming.



What's the first thing you turn on when you want to watch?



Linear TV's comeback: The arrival of FAST

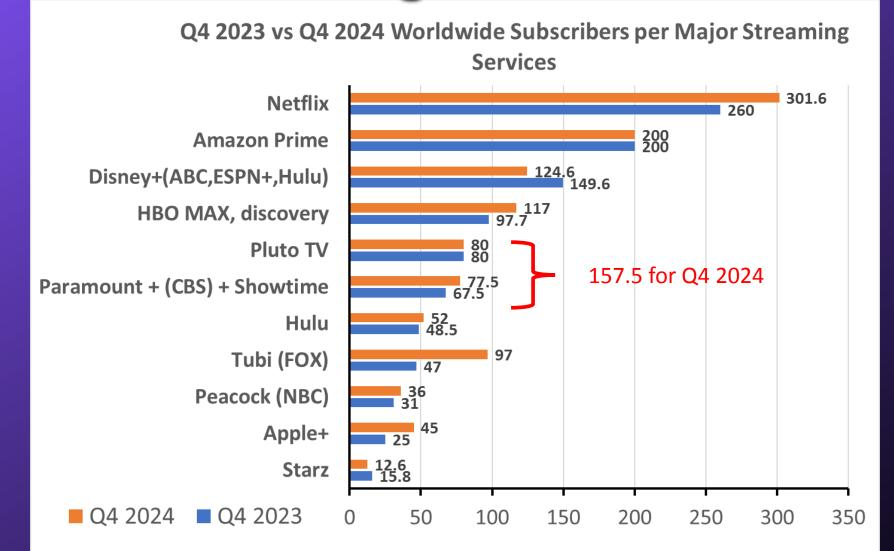


Note: Streaming services are broken out from the "other streaming" category in The Gauge when they obtain 1% of total TV viewing. Pluto TV was broken out in September 2022, Tubi TV was broken out in February 2023 and the Roku Channel was broken out in May 2023.

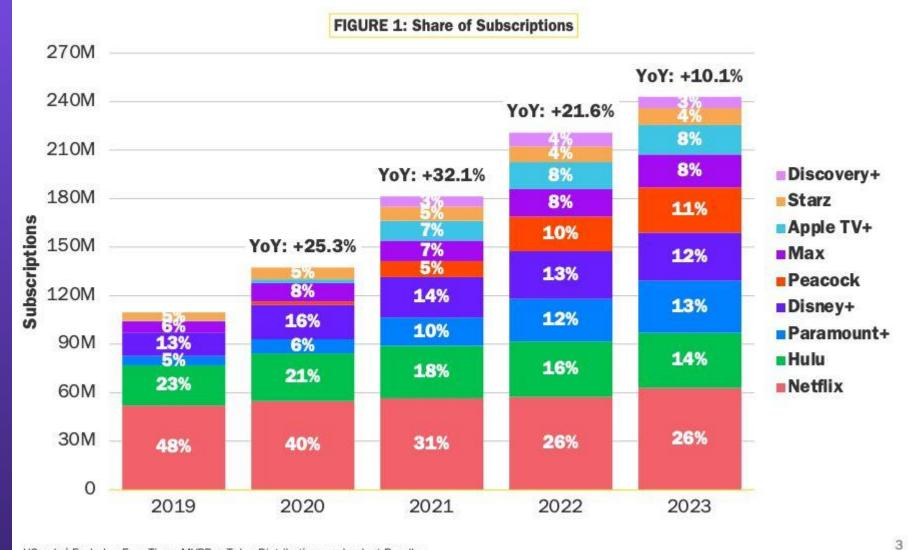
Copyright © 2025 The Nielsen Company (US), LLC. All Rights Reserved.



Lakewood Advisors LLC



Millions of Subscribers

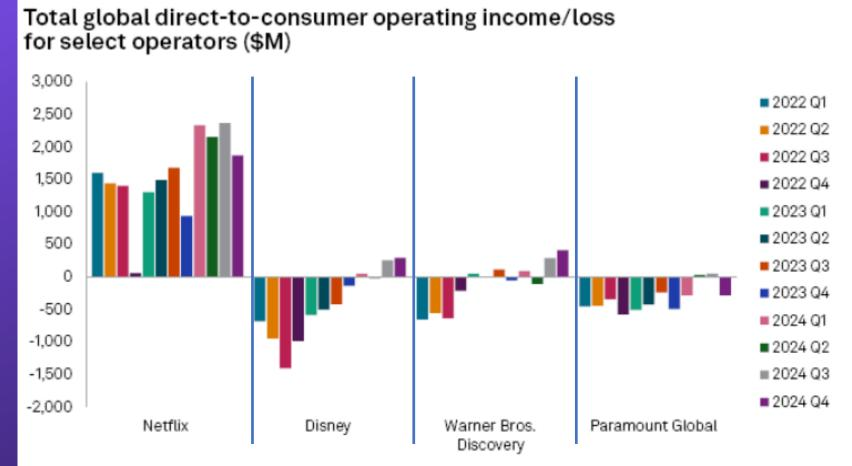


US-only | Excludes Free Tiers, MVPD + Telco Distribution, and select Bundles

Image credit: Antenna

Lakewood Advisors LLC

Global Streaming

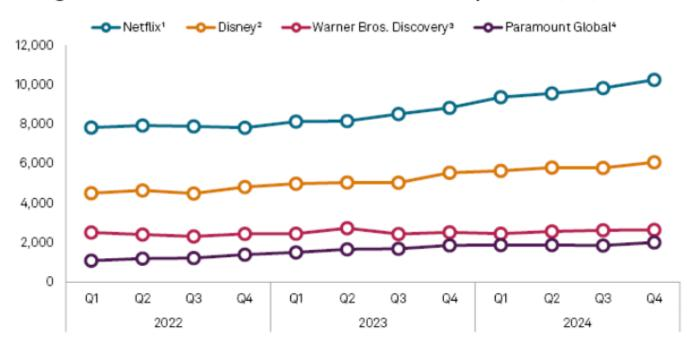


Data compiled March 2025.

Direct-to-consumer reporting varies by operator and may include subscription, advertising, licensing, distribution and other revenues generated by direct-to-consumer operations as defined by each operator. Operators may report and present differing operating income/loss data for their direct-to-consumer operations such as adjusted EBITDA numbers that exclude certain costs. Sources: S&P Global Market Intelligence Kagan estimates; company data; industry data. © 2025 S&P Global.

Global Streaming

Total global direct-to-consumer revenue for select operators (\$M)



Data compiled March 2025.

Direct-to-consumer reporting varies by operator and may include subscription, advertising, licensing, distribution and other revenues generated by direct-to-consumer operations as defined by each operator.

¹Netflix totals are for paid streaming subscribers only and do not include DVD rental customers.

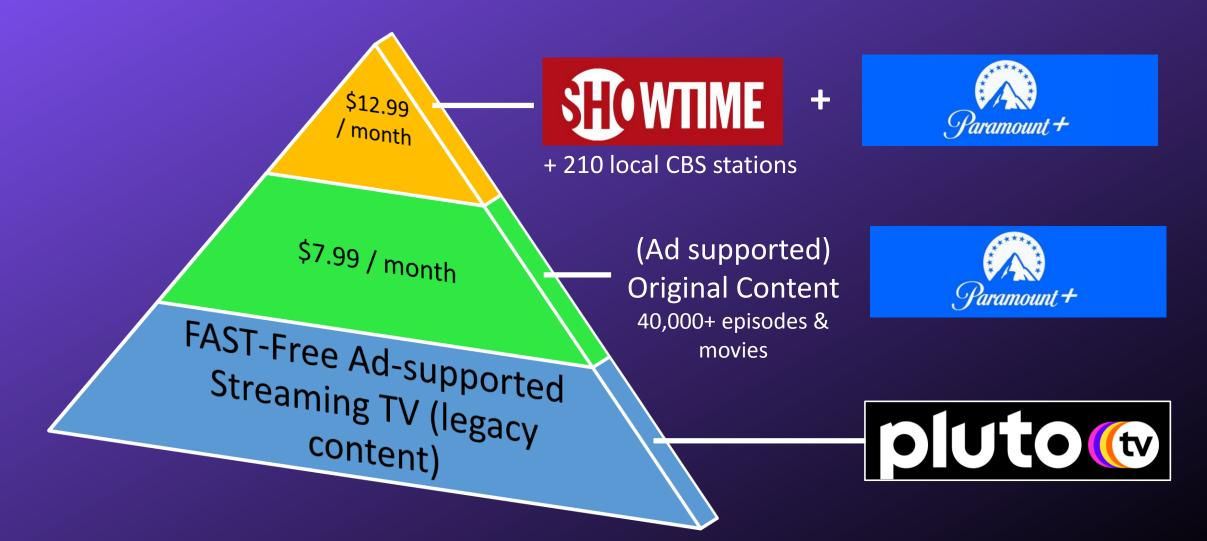
² Disney historical totals include paid subscriptions to Disney+, Star+, Disney+ Hotstar, Hulu and Hulu + Live TV services only Starting from fourth quarter 2024, Disney+ Hotstar subscriptions are no longer included following the Star India transaction. ³ Warner Bros. Discovery direct-to-consumer revenue primarly reflects revenue from HBO, Max and Discovery+. Revenue may

also include that generated by additional smaller subscription services operated by the company.

⁴ Paramount Global totals include advertising and subscription revenues generated by the company's domestic and international direct-to-consumer services (both free services and paid services), either directly through owned and operated apps and websites or through third-party distributors.

Sources: S&P Global Market Intelligence Kagan estimates; company data; industry data. © 2025 S&P Global.

Paramount / CBS Tiered Streaming Services

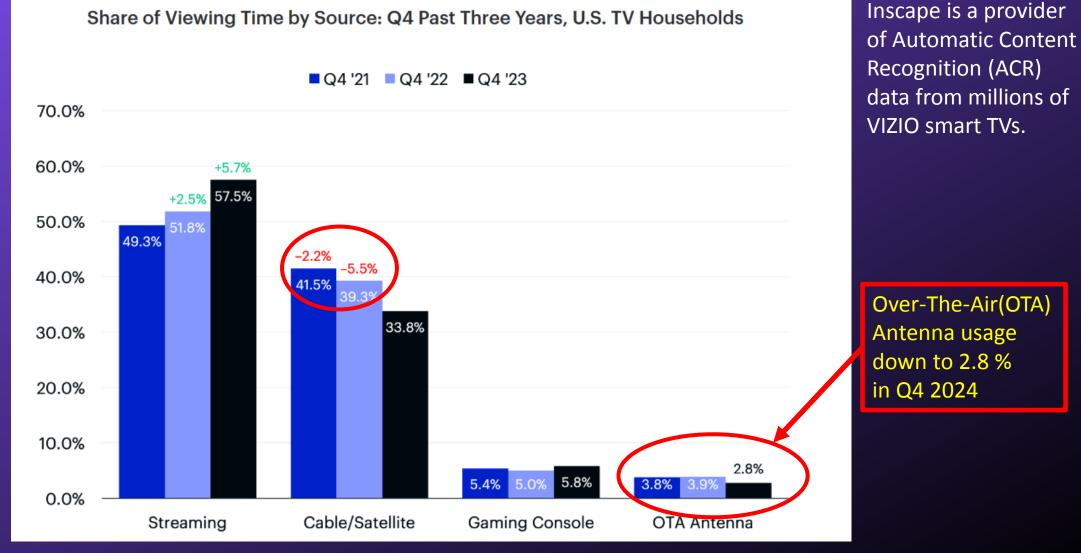






- Viacom/CBS has rebranded CBS ALL ACCESS as Paramount+ and added content from their cable channels: BET, Comedy Central, MTV, Smithsonian, Nickelodeon Paramount Motion Picture Studio.
- Paramount + has more than 67.5 million global subscribers.
- Pluto TV is Paramount's (CBS) Free Ad-Supported Television (FAST) service, which is available in 35 countries, and has over 250+ channels and thousands of movies. In three years, it grew from a valuation of \$1.8 billion to \$6.7 billion.
- In 2023, Paramount+ (DTC) revenue jumped 69% from 2022, but posted Q1, Q2, Q3, Q4 losses of \$511,\$424, \$238, \$490 million, for a total 2023 loss of \$1.66 billion.
- □ The target is to be profitable in 2025.

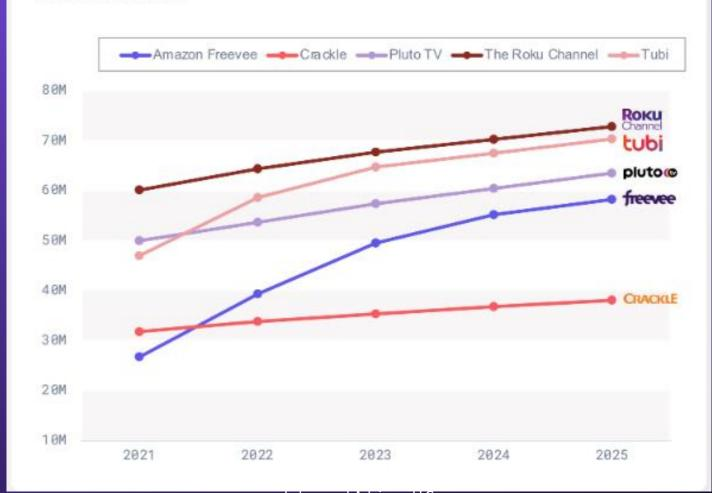
Streaming Viewing Continues to Increase, while Cable/Satelite/OTA Decrease



Free Ad-supported Streaming TV (FAST)

U.S. FAST viewers, by provider: U.S., 2021 - 2025

Source: Insider Intelligence

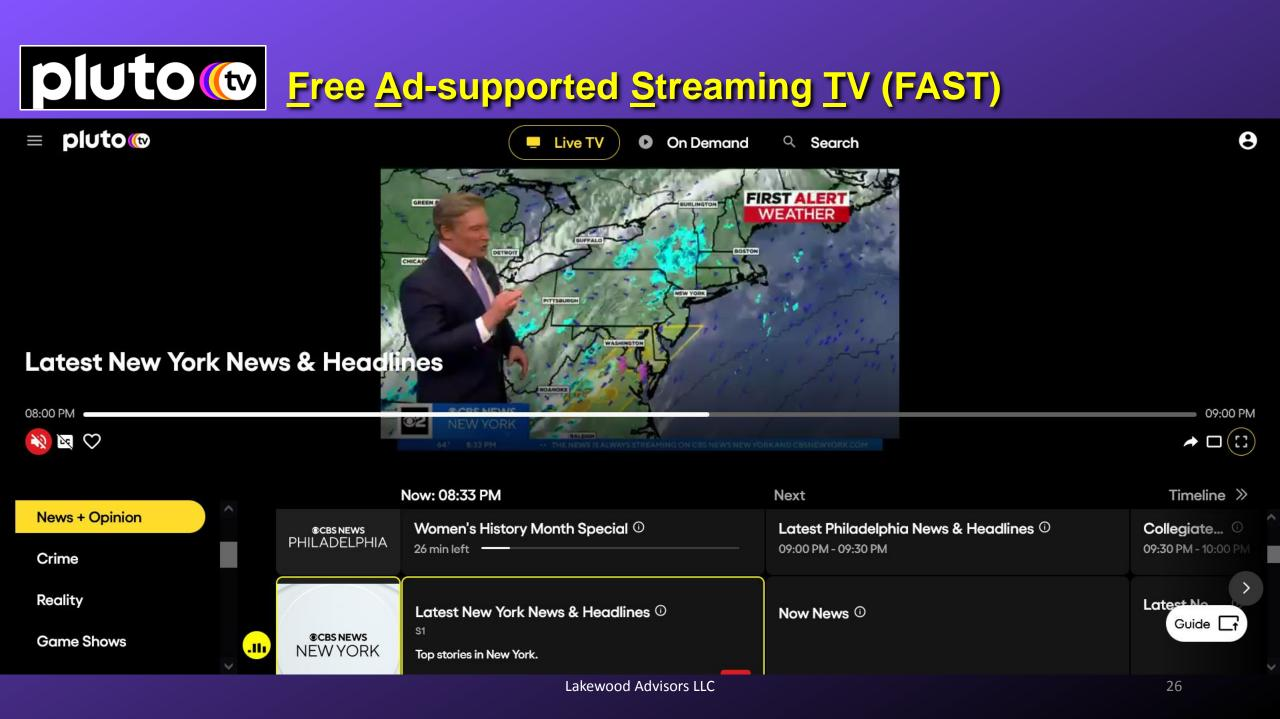


Lakewood Advisors LLC

Sony Pictures Expands its FAST Channel Business


- Sony Pictures Entertainment (SPE) has announced plans to launch its portfolio of Free, Ad-supported Streaming Television (FAST) channels on LG Channels, Samsung TV Plus and TiVo+. The service will use content from a catalog of films and TV series spanning 100 years.
- **Sony One** debuted in April 2024 with 54 channels across Europe.
- Sony One's channels will be curated and programmed for local markets in different territories, with content being broadcast primarily in each region's native language.
 Territories at launch include the UK, France, Italy, Germany, Spain, Sweden, Denmark, Norway and Finland.





Paramount + also provides the live local CBS TV stations in 210 cities.

- In addition to first run TV series, Paramount + offers over 40,000 TV episodes and 2,500 movies, as well as Sports and local news.
- Paramount + is available on a wide variety of mobile phones, tablets, gaming platforms, TV sets and other in-home devices.



- The following CBS owned stations are offering a 24 hour a day, 7 day a week local news stream- CBSN. It is available for free as a stand-alone service and/or part of the Paramount+ Subscription:
 - New York, Los Angeles, Baltimore, Boston, San Francisco, Chicago, Denver, Detroit, Dallas-Fort Worth, Philadelphia, Minneapolis-St. Paul, Denver, Baltimore, Miami, Pittsburgh, Sacramento.
- CBS is also offering 24 /7 CBS Sports HQ and a Hollywood news magazine stream, "ET Live", Golazo (soccer).



US companies Streaming in Europe peacok \rightarrow **sky @wme for the constant**

- Comcast Corp.(NBCU Peacock) and ViacomCBS (Paramount +) announced that they have formed a partnership (Joint Venture - JV) to launch a subscription video on demand service in Europe - called SkyShowtime.
- SkyShowtime launched on June 22nd 2022 in the UK, Ireland and South Korea. It will be available in 20 European countries covering 90 million homes. The service will feature programming from the NBCUniversal, Sky and ViacomCBS portfolio of brands, including titles from Showtime, Nickelodeon, Paramount Pictures, Paramount Plus Originals, Sky Studios, Universal Pictures and Peacock.
- The SkyShowtime JV will permit the two companies to compete with Disney +, NetFlix, and Amazon Prime in the global marketplace.

Zecon Streaming in the USA

- Free Advertiser-supported Streaming TV (FAST) platforms, such as Zeam, are being used by local broadcasters to attract more viewers. Local stations provide Zeam (formerly Vuit) with programs and commercials, which Zeam then streams to consumers. The revenue is split between Zeam and the local stations.
- □ https://zeam.com/
- As of 6/22/2024, there were more than 300 local stations producing and distributing streaming content on Zeam. Zeam is used by local stations affiliated with the 4 major commercial networks.



- **Zeam is owned and operated by ZeamMedia (formerly Syncbak).**
- ZeamMedia (Syncbak) is the service provider used by CBS to geolocate and distribute the live streams for their 210 affiliates.
- Sinclair Broadcast Group has a similar service called STIRR.

- STIRR is an ad-supported video streaming service owned by Sinclair Broadcast Group (294 TV stations). The streaming service is available on the web and via apps for iOS, Android devices and various streaming TV devices, including Amazon Fire TV, Roku, Apple TV, Chromecast and Android TV. Stirr's slogan is "The new free TV"
 - <u>https://stirr.com/watchnow</u>
 - □ The service offers over 100 channels of content.

- YouTube (Google) won streaming rights for "NFL Sunday ticket", reportedly valued at \$1.77 billion a year, which allows subscribers access to ALL (16) NFL Sunday games, not just the ones broadcast in the local markets by CBS, FOX, NBC, ABC. This season 1.5 million subscribes have signed up at a price of \$449 / year, which will result in a \$1.2 billion loss. It is estimated that 3.18 million subscribers are required to break even.
- Thursday Night Football (NTF) is only available on Amazon Prime video.





While Amazon's \$1 billion-a-season acquisition of the NFL's Thursday Night Football package failed in its inaugural all-streaming season to deliver the mass-audience it had on broadcast television (-41%), it did help Amazon Prime Video add new subscribers



Lakewood Advisors LLC

Tegna Broadcast Media, that owns 67 TV stations, said its Quest digital multicast network is launching an ad-supported linear streaming app that will give viewers access to science, history and engineering programming on demand.

https://quest-on-demand.com/#/landing



Twist was an American digital multicast television network owned by Tegna Inc. Launched on April 5, 2021, the network specializes in factual lifestyle and reality television content aimed at females between the ages of 25 and 54, sourcing its programs from the archives of NBCUniversal Television. Tegna announced that Twist would shut down on December 31, 2023.



- NewsNation is a subscription television network owned by the Nexstar Media Group that owns 199 TV stations. NewsNation is available on YouTube, Hulu, FuboTV, Vidgo, Sling TV.
- https://www.newsnationnow.com/





Newsy is a news network owned by the E. W. Scripps Company that also owns 66 TV stations. Its content can be found on subscription OTT platforms including Pluto TV, YouTube, fuboTV, Philo, Sling TV.

27 of Hearst's Very Local news channels.

VERY LOCAL

loca

HEARST https://localnow.com/





Streaming in the USA Local Now- (450 FAST channels)

Home	Channels Movies	Shows Q &	Belle Mead, NJ	
Local Now News 2:00 PM - 3:00 PM • 46m left Local			Ch 3142	
Now		Up Next	MORE CITIES 🗸	
2h 44m left NewsChannel 5 Now		4:58 PM NewsChannel 5 Now		
^{46m left} WAAY (ABC) News 31 Huntsville, AL		3:00 PM WAAY (ABC) News 31 Huntsvill	3:00 PM WAAY (ABC) News 31 Huntsville, AL	
^{46m left} WPSD (NBC) News 6 Paducah, KY		3:00 PM WPSD (NBC) News 6 Paducah,	3:00 PM WPSD (NBC) News 6 Paducah, KY	

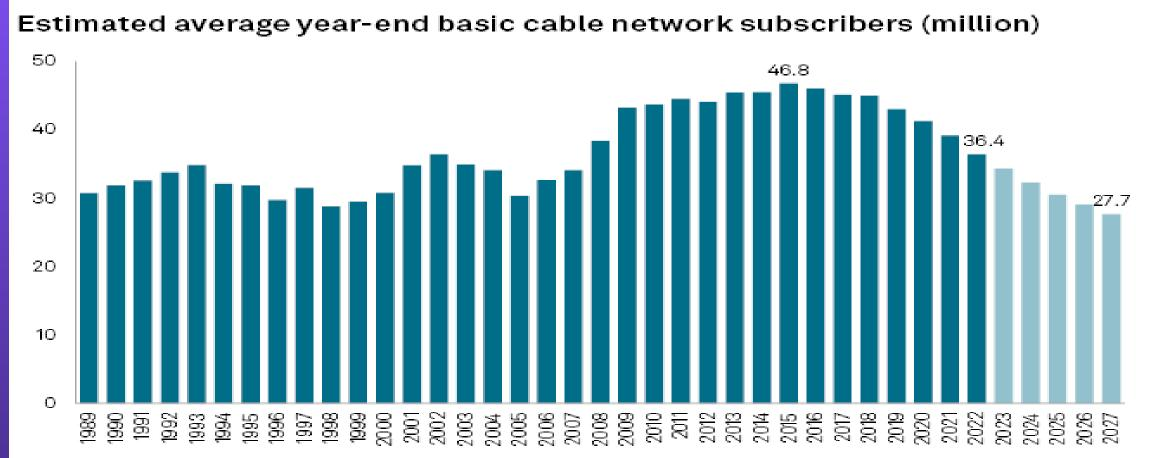
This website stores cookies on your computer. These cookies are used to collect information about how you interact with our website and allow us to remember you. We use this information in order to improve and customize your browsing experience and for analytics and metrics about our visitors both on the website and other media. To find out more about the cookies we use, see our Privacy Policy.

Got it!

US pay-TV viewers continue to "cut the cord"

- Pay-TV penetration in the United States will continue to decline over the next few years, dropping to under 50 per cent by 2026 according to analysis from Digital TV Research.
- Pay TV (i.e. Cable and Satellite) 2023 subscriber loss were 8.4 million, while 2024 saw a slowing of subscriber losses to 6.8 million.
- The analysts forecast the US will have only 60 million pay-TV subscribers by 2027; declining from 105 million in the peak year of 2010.
- 52% of cord cutters say they don't miss anything about their old Cable or Satellite TV. If they did miss anything, it was typically live events (23%), local and national news (22%), and sports (19%).
- Comcast's subsidiary streaming service, Peacock, reported \$2.3 billion loss in 2022, and a \$2.75 billion loss in 2023, and \$372 million in 2024
- During the Q1 2024, Cable / Satellite cord cutting reached an all time high of -12.3%.





As of August 2023.

Portions of the data contained herein are © Nielsen Media Research Inc.

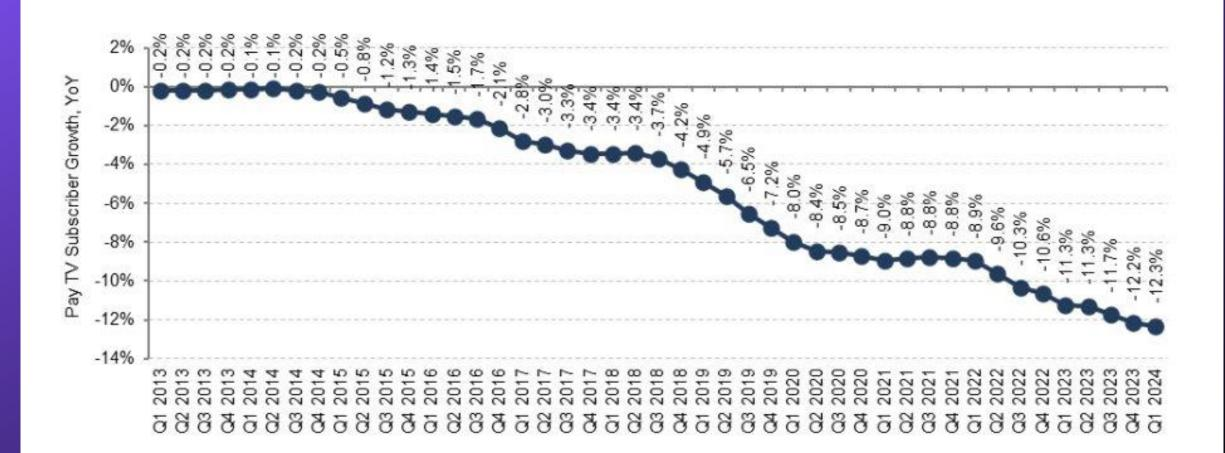
Unauthorized use of this copyrighted material is expressly prohibited.

Sources: Nielsen; Kagan estimates.

Kagan, a part of S&P Global Market Intelligence.

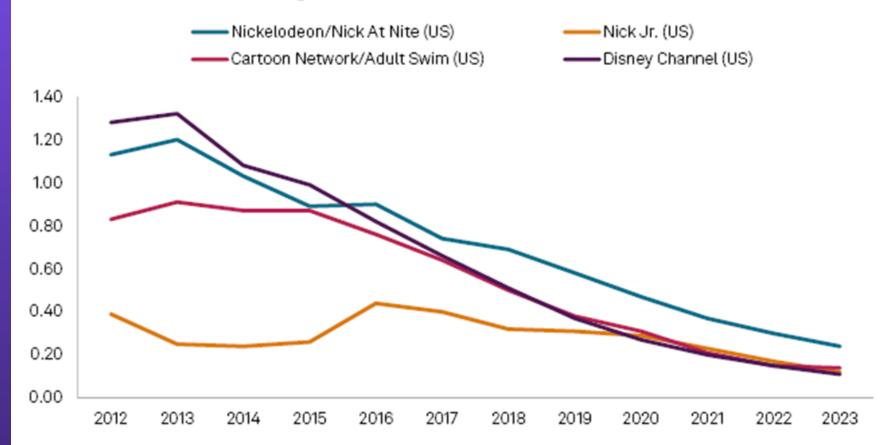
© 2023 S&P Global.

Pay TV Subscriber Growth, Excluding vMVPDs



(Image credit: MoffettNathanson)

Nielsen C3 24-hour ratings at select kids basic cable networks, 2012–2023



As of February 2025.

The information contained herein is @ Nielsen Media Research Inc.

Unauthorized use of this copyrighted material is expressly prohibited.

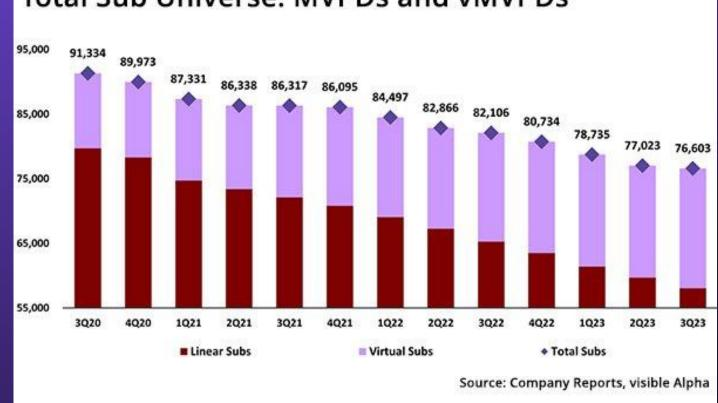
© 2025 The Nielsen Co. All rights reserved.



(Image credit: MoffettNathanson)

Streaming in the USA

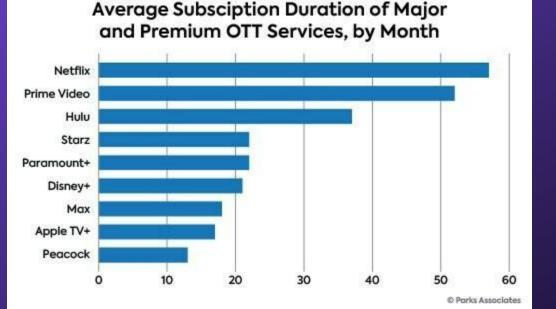
- TV Stations are seeing an erosion of retransmission revenue from Multiple Video Program Distributors.
- Station groups with the greatest exposure -- in terms of estimated 2023 domestic affiliate revenue as share of overall revenue -- are Nexstar Media (54%) and Sinclair Inc. (53%), Fox Television Stations (49%), Tegna (47%) and Gray Television (41%).



Total Sub Universe: MVPDs and vMVPDs

Streaming in the USA

- One major challenge for all streaming services is customer retention. Subscribes cancel their subscription after watching a show of interest and then sign up with another service.
- NetFlix and Amazon Prime Video have the longest churn rates compared to the other OTT services.

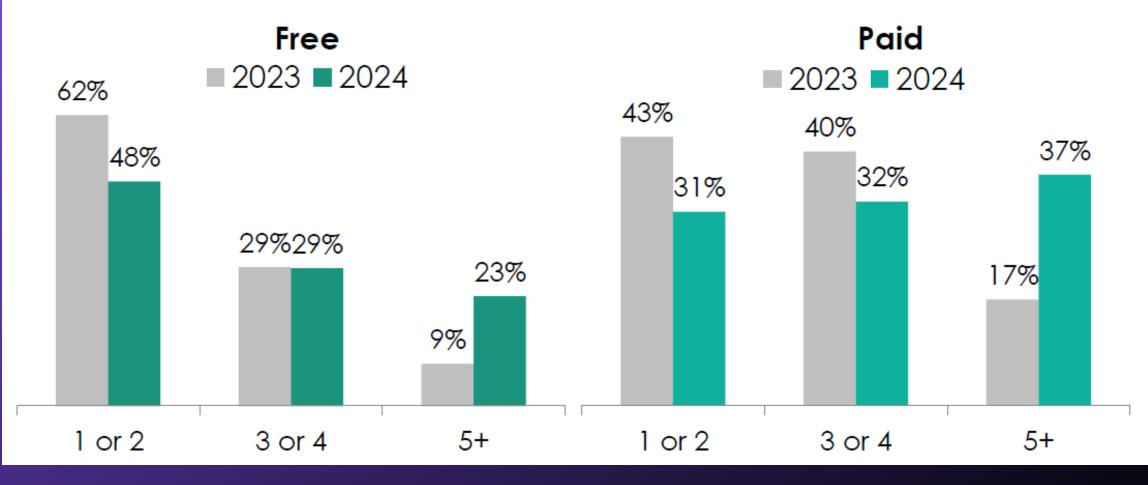




Lakewood Advisors LLC

Streaming in the USA

How many different free/paid streaming services does your household currently use...?



IP Production

IP Production

- There are three primary IP production formats SMPTE 2022 and SMPTE 2110, NDI.
- Large mobile unit (OB) vendors such as, NEP, Game Creek are building only IP based production OB vans.





- NBC's IP production systems for the 2024 Summer Games, as well as, 2021 Olympics in Japan used the Grass Valley IP /Cisco router.
- The Canadian Broadcasting Corporation's (CBC) new Broadcast Center is based on IP audio/ video distribution.







Home Shopping -QVC Japan / USA (UHD/HDR overbuild).

tpc UHD1 Mobile – UHD/HDR compact mobile unit.

Sky UK / SkySport UHD/HDR transition – mix of 2022-6 legacy and 2110.







NFL Media – full 2110 uncompressed, UHD/HDR capable, six studios, four controls rooms, many external transmissions in/out

Chase Center Stadium (NBA).







Lucas Oil Stadium (NFL).

Fiserv Forum Stadium (NBA).



Project Columbus

- Private Cloud based Network Origination and playout.
- Content origination network from Supper NAP in Las Vegas and KMTC.
- Disney's private data center in Kings Mountain, NC.
- Total of 24 channel playout supporting ABC Network using 2022-6.

Project Rogue

- **Disney Cable Networks** cloud-based origination and playout
- Disaster Recovery based at KMTC .

FX and National Geographic (NatGeo) Migration

- Migration of FOX Cable Networks to Disney including FX, NatGeo, FX Mundo.
- Move to new Digital Center 3 (DC3) facility in The Woodlands, TX.
- 38 channels of playout.

ABC OTV Hub Spoke Network Migration to DC3

• 8 ABC Owned and Operated stations.

ABC Network Origination Migration to DC3

• Moved from New York City to DC3.

ABC Network Disaster Recovery

- Moved from Los Angeles to Bristol, CT.
- 29 Disaster Recovery channels.





□ BBC Cymru Wales Facility

LESSONS LEARNED FROM TESTING

- Interoperability testing is vital
- Involvement from the Systems Integrator is essential from an early stage
- New skills and new test equipment are required which are not always available
- A formalised approach using IT techniques (in our case TestRail & JIRA) is essential to manage regression testing and to track progress between test runs
- Large ST2110 systems are very complex to find faults in
- It's very easy to get stuck trying to fix issues
- Configuration errors can be missed by vendors which cause key tests to fail
- The testing approach can unexpectedly break the system under test
- Testing takes much longer than expected, timelines based on legacy planning need extending
- ST2110 works for media transport but the overall 'stack' still has some way to go before it is anywhere near 'plug and play'. In particular there are problems with control and timing is different rather than easier.



IP Production in the USA

CBS updated their Washington News Bureau to an IP infrastructure (SMPTE-2110). However, there are very few IP sources and destinations, so there are many SDI to IP and IP to SDI gateway converters. Even with redundant IP routers, a major air loss occurred resulting in a complete loss of the Evening News broadcast to major markets.

https://variety.com/2020/tv/news/cbs-evening-news-technical-issue-norah-odonnell-mark-zuckerberg-1234611340/

- Comcast / Telemundo Center in Miami is a 13,000 x 13,000 IP router and distribution system. (SMPTE 2110).
- **Comcast Lessons learned:**
 - Each SDI to IP (Encapsulation) and IP to SDI (Decapsulation) is a separate process that must be managed. (i.e. audio / video lip sync)
 - Redundant paths are essential.
 - Deployed 3 separate networks: ST2110, Revenue for Communications, Dante for audio sources.
 - Segmented IP production Network from IP Acquisition Network.
 - > The project ran over the budget and was delayed.



IP Production at CBS

CBS Sports commercial integrations Master Control Rooms are based on IP.
 CBS Sports NFL Studio 43 is the newest SMPTE 2110 facility.



Lakewood Advisors LLC

ATSC 3.0 Next Generation TV in the USA

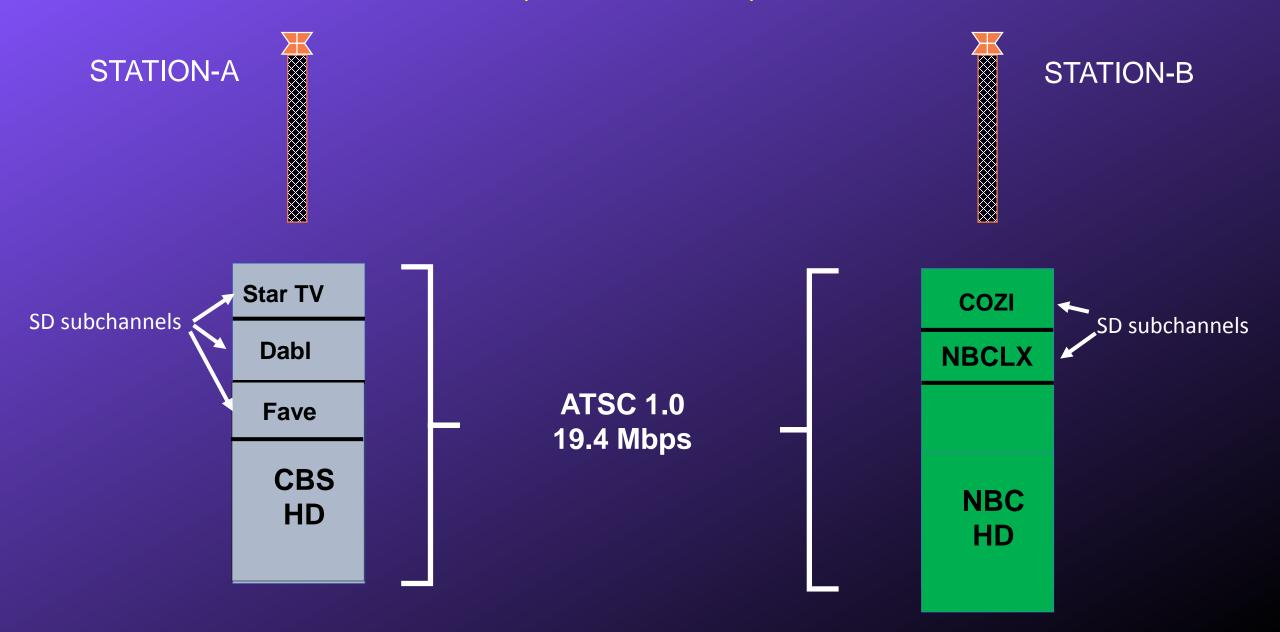
While the Federal Communications Commission (FCC) has approved the use of the ATSC 3.0 modulation standard, they have not provided any new spectrum to

broadcast the new TV signal.

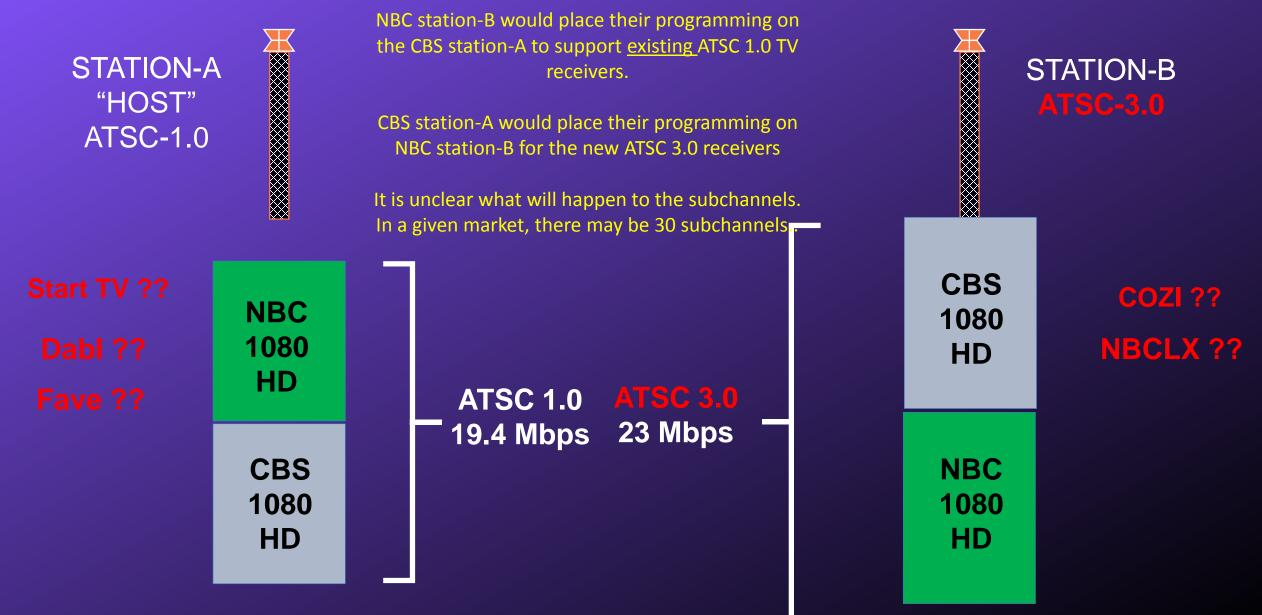


- The FCC has <u>not mandated</u> a transition to ATSC 3.0, so it is a <u>voluntary</u> local TV station decision.
- The FCC has not required TV manufacturers to include this new technology in the TV sets. It is a voluntary receiver manufacturer decision. 20 different TV models from three manufacturers—LG, Samsung, and Sony started producing ATSC 3.0 TV sets in 2020, 2021 and 2022. LG stopped production in 2024 due to a patent infringement law suites. It is estimated that only 13% of the 2024 TV sets sold will have ATSC 3.0 capability.
- □ The FCC has not required the Cable and Direct Broadcast Satellite providers to carry the ATSC 3.0 signal or its enhanced features, such as HDR, 4K, targeted Ads, etc.
- □ The business plan to support this new technology needs to be clarified.
- In March 2025, the NAB urged the FCC to set a cut off date for ATSC 1.0. If adopted, this could accelerate the rollout of ATSC 3.0.

Simplified Transition from ATSC 1.0 to ATSC 3.0 with no new spectrum (current situation)



Transition from ATSC 1.0 to ATSC 3.0 with no new spectrum





Two Lighthouse ATSC 3.0 stations per Market will be Required

STATION-A ATSC-3.0

In order to broadcast all the major Networks in each city, it will be necessary to have at least two ATSC 3.0 stations per market.

Because the video compression format (HEVC) used in ATSC 3.0 is more bit efficient, it is possible to have more HD signals per transmitter.

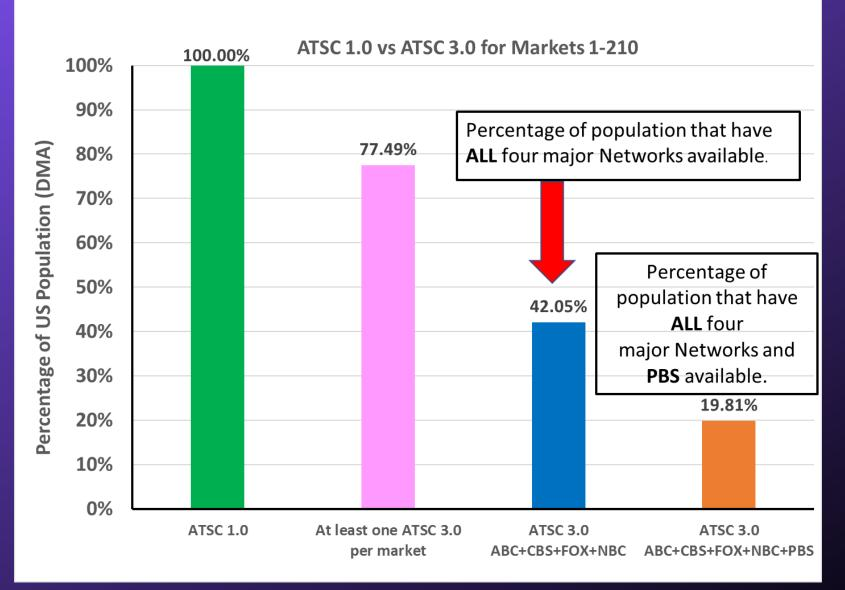
In this example, both Station-A and Stations-B have a 4 channel HDTV multiplex.

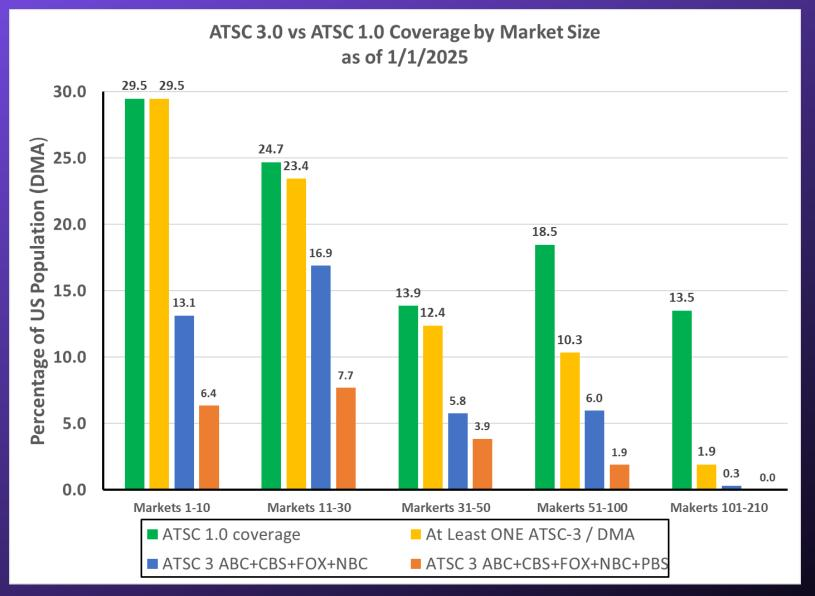


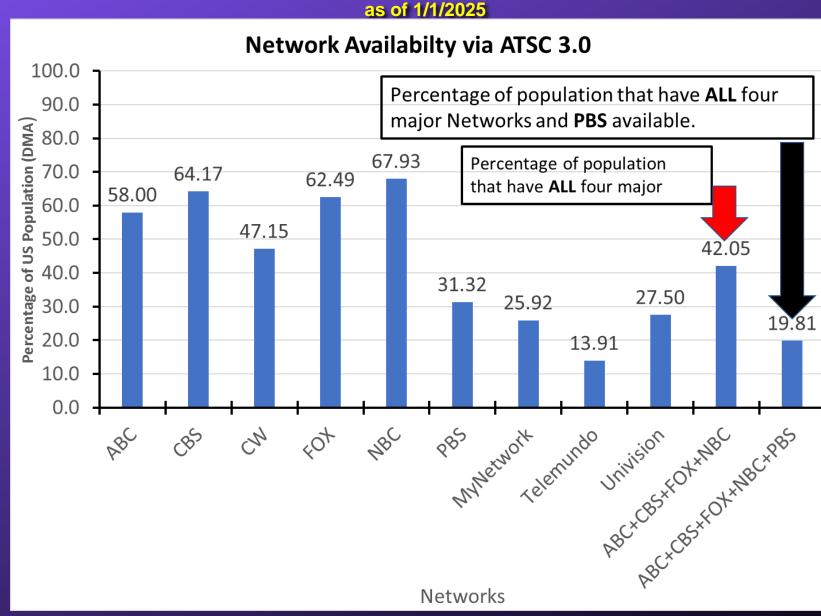
NBC 1080			FOX 720
PBS 1080		2.0	ABC 720
CBS 1080	ATSC 3.0 ATSC 23 Mbps 23 M		MyN 1080
Univision 1080			CW 1080

FOX 1080

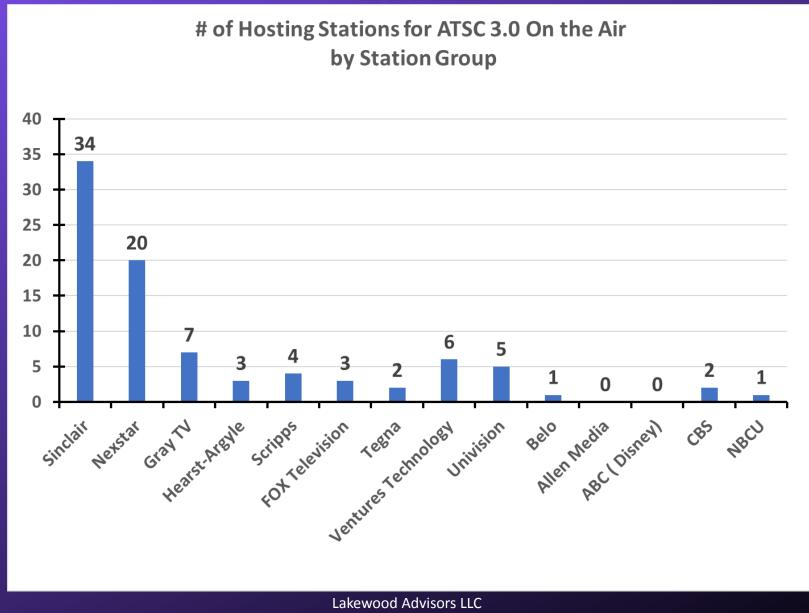
as of 1/1/2025



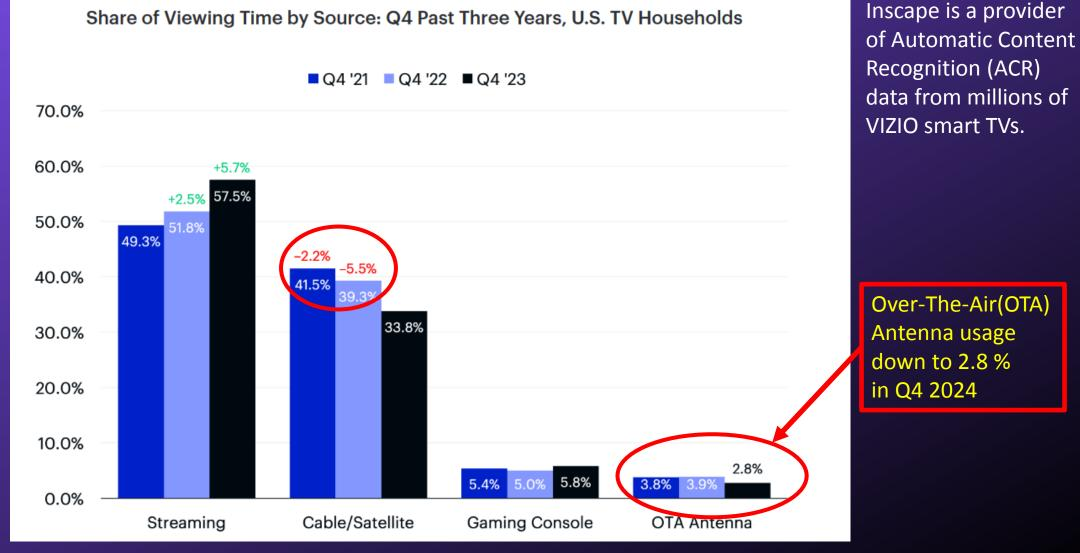




as of 1/1/2025



Streaming Viewing Continues to Increase, while Cable/Satelite/OTA Decrease



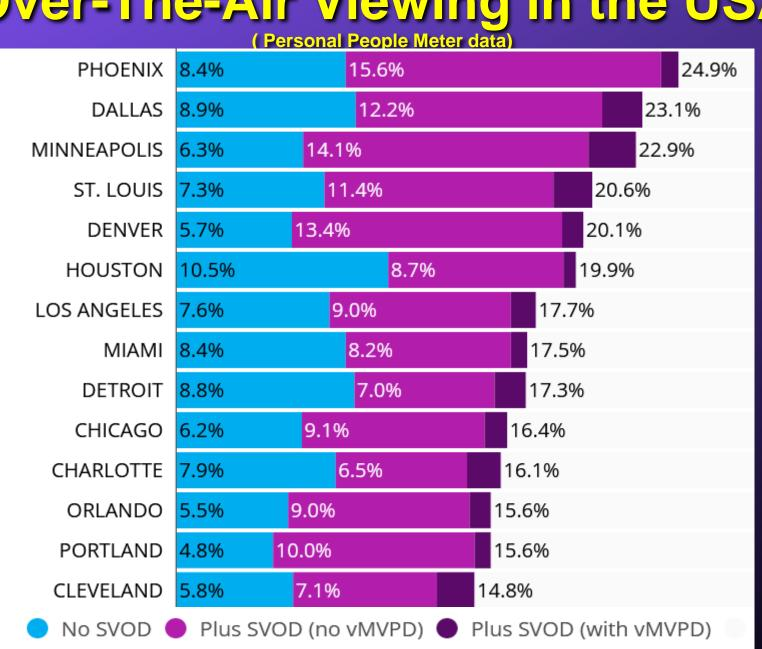
Over-The-Air Viewing in the USA

Definition of terms

- No SVOD = Over-the-Air Homes that do not have subscription video on-demand (SVOD).
- Plus SVOD = Over-the-Air Homes that have access to one or more SVOD services and do not have a vMVPD (cable, satellite, telco).
- Plus vMVPD = Over-the-Air Homes that subscribe to a vMVPD.
- Percentage's are based on average install counts. Excludes Broadband Only Households.
- In the following charts, Read as: 15.6% of Over-the-Air homes in Phoenix have access to a subscription video on-demand (SVOD) service, but do not subscribe to a virtual MVPD.





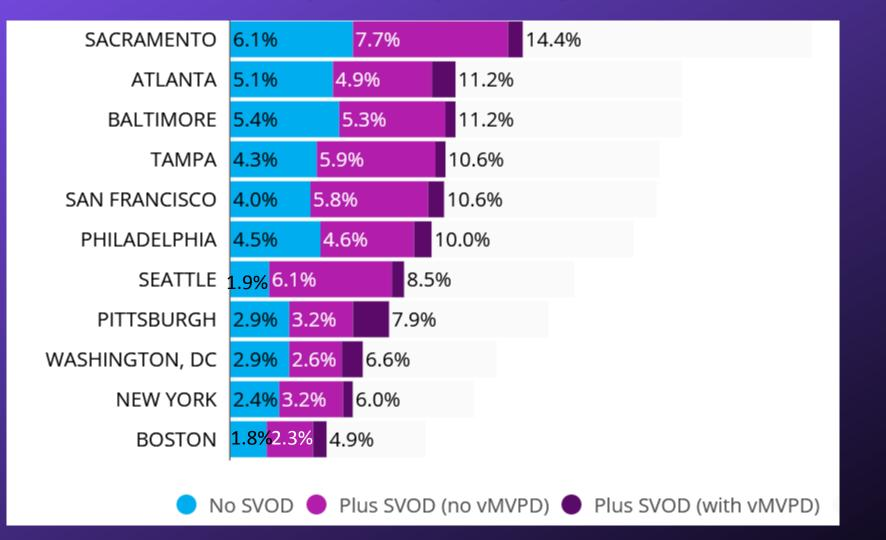


Over-The-Air Viewing in the USA



Over-The-Air Viewing in the USA

(Personal People Meter data)





Over-The-Air Viewing in the USA (Set -top box data)

MILWAUKEE	11.1%	16.0%	28.7%
ALBUQUERQUE	9.9%	13.2%	25.1%
DAYTON	10.2%	11.5%	2.7% 24.4%
OKLAHOMA CITY	10.7%	10.2%	22.7%
KANSAS CITY	8.3%	12.4%	22.5%
SALT LAKE CITY	5.6%	15.6%	22.0%
TULSA	10.4%	10.8%	21.8%
AUSTIN	5.4%	12.2%	2.5% 20.1%
CINCINNATI	6.4%	11.3%	19.4%
SAN ANTONIO	7.8%	9.3%	18.3%
LAS VEGAS	8.2%	8.5%	18.1%
INDIANAPOLIS	7.4%	8.4%	17.0%
COLUMBUS, OH	6.0%	8.6%	16.5%
NEW ORLEANS	6.8%	7.3%	15.9%
LOUISVILLE	6.6%	6.8%	15.7%
GREENSBORO	6.3%	7.3%	15.2%
No SVOD	Plus	s SVOD (no vMVPD)	Plus SVOD (with vMVPD)



Lakewood Advisors LLC

Over-The-Air Viewing in the USA (Set-top box data)

RALEIGH	6.6%	6.3%	14.8	%				
NORFOLK	4.4%	7.6%	14.49	б				
KNOXVILLE	7.1%	5.7%	13.3%					
RICHMOND	6.6%	6.6%	13.2%					
NASHVILLE	6.3%	6.1%	12.9%					
GREENVILLE	6.8%	5.0%	12.6%					
JACKSONVILLE	5.5%	5.7%	12.3%					
SAN DIEGO	3.2%	6.9%	11.5%					
BIRMINGHAM	5.9%	2.5%	9.3%					
PROVIDENCE	3.3%	4.6% 9	.0%					
FT. MYERS	4.1%	3.2% 8.	6%					
BUFFALO	3.0%	4.7% <mark>8.4</mark>	.%					
HARTFORD	2.8%	2.7% 6.2%						
WEST PALM BEACH	3.0%	4.9%						
No SVOD Plus SVOD (no vMVPD) Plus SVOD (with vMVPD)								



- □ Nielsen estimates there are currently 120.6 million US TV Households. That equates to 307.3 million people. (i.e. on average 2.54 people per USHH).
- Nielsen also estimated that 14.5 % of the USHH receive their TV signals via Over-The-Air (OTA) reception. Another survey sample of 4,500 homes say 10%. Inscape, a provider of data from millions of VIZIO smart TVs, estimates only 2.8 % OTA.
- Since ATSC 3.0 is not carried by cable or satellite distributors, it is only available to OTA viewers; the potential population served is much less. (see calculation below)
- As of 1/5/2025, the number of markets with all 4 major Networks (ABC, CBS, FOX, NBC) broadcasting ATSC 3.0 over the air, equates to 42 % of USHH, Therefore, the potential ATSC 3.0 USHH can be computed by:

42% X 14.5% = 6.09 % of US HH. (Nielsen OTA estimate)

42% X 2.8% = **1.17 % of US HH.** (Inscape OTA estimate)

- Markets that have two ATSC 3.0 stations on the air and could potentially carry all the major Networks (ABC,CBS,FOX,NBC,CW,PBS, My Network, Univision, Telemundo) account for 19.8 % of USHH.
 - > Therefore, the <u>potential</u> full service ATSC 3.0 USHH can be computed by:

19.8 % X 14.5 % = **2.87 % of USHH.** (Nielsen OTA estimate)

19.8 % X 3.7% = 0.73 % of USHH. (Inscape OTA estimate)

ATSC 3.0 Business Opportunities and Challenges

ATSC 3.0 Additional Business Opportunities

- **Data Broadcasting-Excess channel capacity can be used to send data files for mass** distribution.
- **Targeted Advertisements** Additional advertisements can be sent to home or mobile devices that are targeted based on: location, personal preferences, age or other demographic data.
- Geolocation Services.- A South Korean Hancom drone was demonstrated using the local ATSC 3.0 signals for improved geolocation. **Emergency** Alerting- Amber alerts, Weather alerts.



Automotive Services-South Korean auto parts manufacturer, Hyundai Mobis, has developed an ATSC 3.0 receiver for use in vehicles: the company expects the first commercially available 3.0-enabled vehicles to be on the road in the United States in 2023. (As of 4/1/2025, still not available in any US autos.)

ATSC 3.0 for Data Broadcasting

- Some proponents of ATSC 3.0 plan to use the new standard for Data Broadcasting and forecast \$4 billion in revenue by 2032.
- The current transition plan will require two ATSC 3.0 stations in every market to transmit the major Networks (ABC, CBS, CW, FOX, NBCU, PBS, Telemundo, Univision) leaving very little capacity for Data Broadcasting unless additional stations are dedicated to ATSC 3.0.
- The competitors to the ATSC 3.0 Data Broadcasting business are the major Cellular Telephone carriers. The Telco's just made larger purchases of Cband satellite spectrum for 5th Generation cellular service:
 - □ Verizon \$45.5 billion
 - □ AT&T \$9.1 billion
 - Dish \$7.3 billion
 - T-Mobile \$2.9 billion
- Other competitors include WiFi -6 and Cable TV's new cable modem, DOCSIS 4.0 that can deliver 10 Gbps.

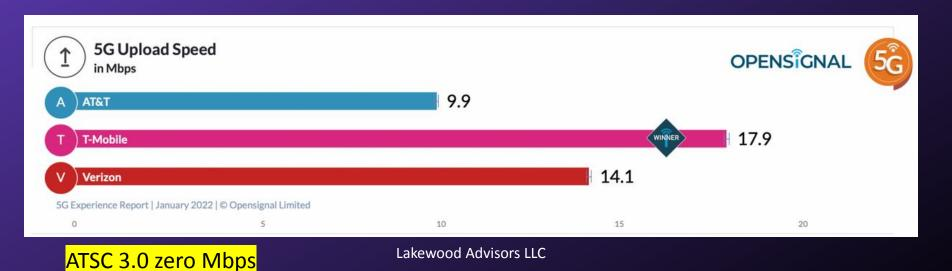
ATSC 3.0 for Data Broadcasting

- Edgebeam is a Joint Venture (JV) to provide expansive, reliable and secure data delivery services via ATSC 3.0. The JV includes Sinclair, E.W.Scripps, Nexstar, Gray Media.
- In order for Edgebeam to have a national data distribution network, they will need the FCC to change ownership rules (deregulation) and for the existing ATSC 1.0 stations to be shut down to free up spectrum.
- □ The data delivery business includes some well-established competitors :
 - the cellular carriers with over 350,000 installed cell sites, 70% of which support high speed 5G two-way data transmission,
 - > The Cable TV industry's 67 million two-way WiFi hot spots.
- Hovering over the TV industry's transition from ATSC 1.0 to ATSC 3.0 is the prospect of another FCC incentive spectrum auction, which could further reduce spectrum for data broadcasting.

ATSC 3.0 Data Broadcasting Competitor Comparison Chart (Download vs Upload)

5G Download Speed in Mbps				OPENSÎGNAL 5G
A AT&T	49.1			
T T-Mobile				WINNER 150.0
V Verizon	56.2			
ATSC-3 12 Mbps		77.5	116.25	155

ATSC 3.0 max capacity 24 Mbps – 4K video service 12 Mbps = 12 Mbps



ATSC 3.0 Data Broadcasting Competitor Comparison Chart

তি 5G Availability in %	/			
A AT&T		16.5		
T T-Mobile			WINNER	35.4
V Verizon	9.5			
5G Experience Report January 2	022 © Opensignal Limited			
0	10	20	30	40



While 75 % of the USHH now have access to at least one "Lighthouse" station carrying multiple HDTV signals in the ATSC 3.0 format, a nationwide Data Network has not yet deployed. It has been estimated it will take over 10 years for the consumers to replace their existing ATSC 1.0 TV sets before a nationwide data network can be deployed and the ATSC 1.0 stations converted to ATSC 3.0 for a data network.

ATSC 3.0 Geo-location services

- The US Government is investigating alternatives to delivering geo-location services should the GPS satellites come under attack.
- At the 2022 NAB show in Las Vegas, drone technology was demonstrated that used multiple ATSC 3.0 stations for improved geographic position information.



Basis GPS satellite signals have an accuracy of 15 meters (50 ft.) horizontally and 4 meters (13 ft) vertically. The accuracy can be refined by using Wide Area Augmentation System (WAAS), which increases the accuracy to 3 meters (9.8 ft.) with an availability of 99.9% of the time.

ATSC 1.0 Geo-location services

This concept was first proposed in 2005 using the existing ATSC 1.0 signals and even NTSC, with no market acceptance.

PrimeTime Positioning

Using BroadcastTV Signals to Fill in GPS Acquisition Gaps Max Martone and Jon Metzler, Rosum Corp.

material value exist.

While network-assisted GPS (A-GPS) can extend the operational range of classic autonomous GPS, in some situations its efficacy and reach are insufficient. There is a clear need for a cost-effective system that sustains performance indoors and in urban canyons. Furthermore, GPS itself is susceptible to jamming and other man-made interference. A solution that is distributed and robust to jamming is desired.

We advocate the use of broadcast TV signals as an augmentation to, or substitute for, GPS-based solutions. The core idea is to exploit the existing commercial broadcast TV infrastructure to obtain ranging information anywhere GPS solutions are not able to provide acceptable performance.

GPS generally provides global outdoor coverage, but its shortcomings in urban and indoor environments mean its effective real

52 GPS World SEPTEMBER 2005

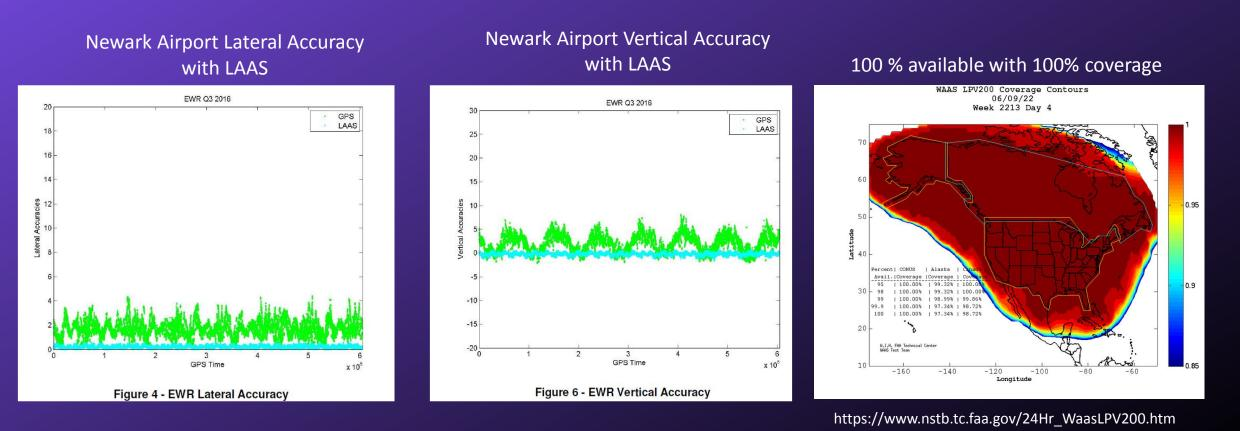
New Positioning Channel

The basis of the technology lies in the innovative concept of using unmodified commercial broadcast TV signals for positioning. TV signals are broadband signals with a bandwidth of 6 MHz to 8 MHz — much wider than the primary lobe of the civil GPS C/A-code, thereby permitting higher-accuracy tracking. TV signals are at lower and more-diverse frequencies and are much higher in power, making them optimal for indoor and urban reception. They were designed for the purpose of indoor reception. TV picture information is not demodulated in our system.

TV signals occupy nearly half of the spectrum between 30 MHz and 1 GHz. Our company has implemented a first-generation system that exploits Advanced Television Systems Committee (ATSC) digital and National Television System Committee (NTSC) analog TV signals and is functional

ATSC 3.0 Geo-location services

Considering the GPS System is already very accurate with a high degree of reliability (see graphs below), and is provided free of charge by the U.S. Government across the nation, is there a need for ATSC 3 broadcasters to provide a similar service?



Lakewood Advisors LLC

ATSC 3.0 Geo-location services

- At this time, the business model for these alternate geo-location services using ATSC 3.0 is unclear.
 - Will the U.S. Government provide a financial payment to local TV stations for this service?
 - Or will providing this low data rate geo-location service become another government mandated obligation similar to closed captioning for the hearing impaired; Video Description for the visually impaired; Parental Advisor ratings (TV-13, TV- PG); Secondary Auxiliary Program (SAP).- Spanish, Emergency Broadcast System, etc.
 - If the broadcasters use eLoran as the alternate master clock for the ATSC 3.0 geolocation service, why shouldn't the eLoran signal become the main alternate signal to GPS as recommended by the FAA? https://www.gps.gov/governance/advisory/meetings/2014-06/narins.pdf
 - What are the potential liabilities to broadcasters if their geo-location data is in error or unavailable? Service Level Agreements (SLA)?
 - What are the operating requirements for 99.9999% availability? Emergency Generators, Uninterruptable Power Supply (UPS), backup transmitters, backup antennas, monitoring and remote control, logging of accuracy? Additional CAP and OPEX costs?

ATSC 3.0 Target Advertising

- The Cable TV and Satellite industry that delivers the broadcasters' signal to 40% of US Household has no plans to carry the ATSC 3.0 signal or its enhanced services such a Targeted Ads.
- Some Networks ,such as CBS, are already delivering targeted Advertising using ATSC 1.0
- A new law, American Data Privacy and Protection Act has been proposed in the U.S. Congress (House of Representatives (H.R.6416) and Senate (S.3520) that will prohibit advertising facilitators (e.g., publishers) from engaging in or enabling an advertiser or third party from engaging in targeted advertising using consumers' personal information.

Summary of ATSC 3.0 Business Challenges (Practical business and competitive issues)

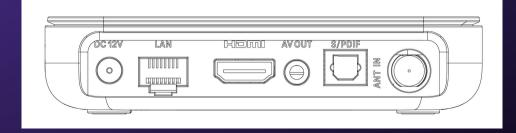
- **Data Broadcasting-** ATSC 3.0 is a one-way data path that needs to rely on WiFi or cellular connections for the return path. The cellular carriers have a large installed bases of cellular sites that have nationwide coverage, more capacity, with unlimited data plans.
- **Targeted Advertisements**-The Cable TV and Satellite industry that delivers the broadcasters' signal to 29% of the US Household have no plans to carry the ATSC 3.0 signal or its enhanced services such a Targeted Ads. A new law, American Data Privacy and Protection Act has been proposed in the U.S. Congress (House of Representatives (H.R.6416) and Senate (S.3520) that will prohibit advertising facilitators (e.g., publishers) from engaging in or enabling an advertiser or third party from engaging in, targeted advertising using consumers' personal information.
- Geolocation Services.-The existing GPS satellite service is provided free of charge by the US Government with excellent accuracy, high reliability, and a high degree of redundancy.
- Emergency Alerts- Are already provided to cell phones, Emergency Alert System (EAS) by OTA and Cable TV. The business model is unclear and could only be a mandated service.
- Automotive Services-Many states (37 of 50) have laws that prohibit television screens from being visible to front seat occupants. Example Washington State "No person may drive any motor vehicle equipped with any television viewer, screen, or other means of visually receiving a television broadcast when the moving images are visible to the driver while operating the motor vehicle on a public road" Lakewood Advisors LLC 80

ATSC 3.0 TV Gateway

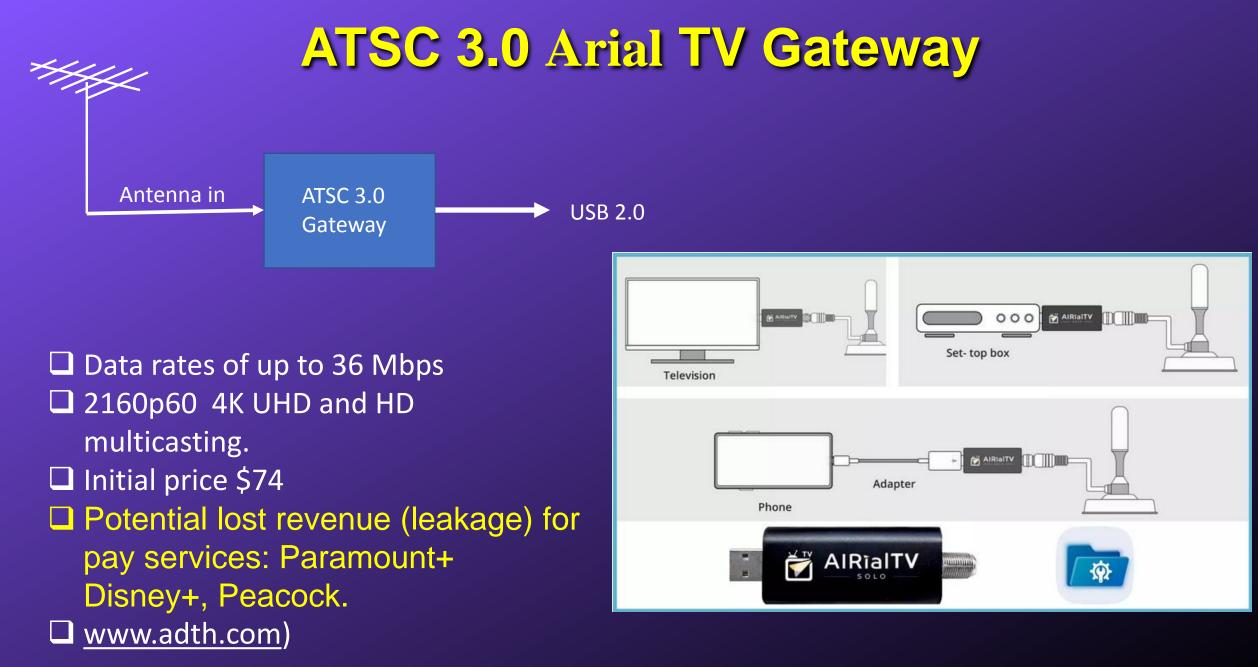




- Cloud Digital Video Recorder (DVR).
- 2160p60 4K UHD HDR and HD multicasting, audio description and closed captions.
- □ Initial price \$89.99
- The receiver outputs Ethernet, dual-band Wi-Fi, HDMI,
 S/PDIF digital audio and RCA, Bluetooth 5.0 connectivity.
 A3SA security verified.
- www.adth.com



 However, Vizio's, VP of platform content, has stated that "The Dongle is dead", since only 7% of their viewers use HDMI dongles to watch OTT services.



ATSC 3.0 Security Authority

- In order to prevent unauthorized distribution of the ATSC 3.0 broadcast signal on the Internet, ALL consumer receiving devices and broadcasters will need to comply with the ATSC 3.0 Security Authority.
- Not all ATSC 3.0 Broadcasters have implemented A3SA.



- A3SA will provide device manufacturers and broadcasters with access to protection and security credentials that will enable secure delivery of high-value television content through the use of the ATSC 3.0 standard.
- Participating Broadcasters: ABC, CBS, FOX, NBCU, Graham Media, Gray Media, Hearst Television, Meredith Corporation, NPG OF California, Scripps Media, Sinclair Broadcasting Group, Tegna, Univision.
- Participating Manufacturers: Hisense (note: US govt has declared Hisense products a security risk), LG Electronics (note: in 2024 LG stopped offering ATSC 3 in their product line), Samsung, Sony, TCL.
- https://a3sa.com/

Next Generation TV- ATSC 3.0 in the USA

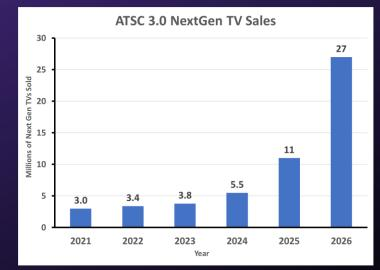
- The transition plan does not provide for any 4K UHDTV.
- All stations would broadcast in the 1920 x 1080 / 59.94 or 1280 x 720 / 59.94 P Progressive video format.
- □ There may be some HDR services available.
- Cable and Satellite providers have indicated they do not plan to carry the ATSC 3.0 signals. Since the cable and satellite audience accounts for 40% of US TV Households, only a small percentage of the viewers will be able to see the ATSC 3.0 broadcasts. (≈14.5% of USHH)
- The question is: "Has the ATSC 3.0 Technology been overtaken by streaming services that have rolled out 4K, HDR, and targeted Ads much faster and are available on the mobile 3G, 4G, 5G cellular and WiFi networks, on millions of existing streaming TVs, gaming consoles, phones, tablets and PCs ?"
- Can ATSC 3.0 compete as a data delivery platform against 5G cellular and high speed WiFi that have faster data rates, <u>two-way</u> data service, and millions of installed cells and WiFi hot spots?

Next Generation TV- ATSC 3.0 in the USA

- ATSC 3.0 tuners are starting to appear in high-end 8K and 4K TV sets from Samsung, TCL, and Sony. Unfortunately, all of the ATSC 3.0 stations are broadcasting in the 720 or 1080 video formats. (what justifies the added cost?)
- On average, there are 2.5 TV sets per US TV Household and there are 120.6 million US TV Households or 301.5 millions TV sets will need to be replaced or have set-top converter boxes to move from ATSC 1.0 to 3.0. Consumer Technology Association (CTA), estimates that only 13% of the 2024 TV sets sold will have ATSC 3.0 tuners. (9% in 2023)
- Consumer Technology Association (CTA) projects an increase in NextGen TV shipments, rising to 5.5 million in 2024, 11 million in 2025, and 27 million in 2026.

Lakewood Advisors LLC

Unless mandated by the FCC, it will take 8-10 years to complete the conversion.



HDR Trends in the USA

One of the challenges with High Dynamic Range (HDR) production and distribution is there are a multiplicity of HDR formats.

- > Hybrid Log-Gamma (HLG) ITU BT.2100.
- > HDR 10 (PQ) SMPTE ST 2084-ITU BT.2100.
- ≻ HDR 10 +
- ≻ HDR +
- > S-LOG (Sony)
- ≻ SL-HDR-1
- > Dolby Vision IQ (Ambient light sensor + dynamic metadata).
- Advanced HDR by Technicolor
- Multiple HDR formats are creating confusion in the marketplace and conversions between HDR formats can create issues.
- A method to automatically adjust the TV to the HDR format needs to be developed or the industry needs to standardize on a single format.
- □ Not all TVs support all the HDR formats.

HDR Trends in the USA

□ HBO MAX announced all eight seasons of "Game of Thrones" will be available in 4K Ultra HD with HDR, as well as its new "House of the Dragon" series.



(Image credit: HBO Max)

HDR Trends in the USA

- Thursday Night Football, exclusively available on Amazon Prime, is streaming in HDR.
- Four different streams are available: Primary English, Spanish, "Prime Vision", alternative commentary.
- "Prime Vision" derives statistical, data, and analytics from three live-data sources to enhance the broadcast. Custom AI logic and real-time graphic overlays are then used to offer viewers an insightful way to view the game.







4K / HDR Trends in the USA

Since 4K UHDTV signals require more data bandwidth than HD signals, none of the ATSC 3.0 stations are carrying 4K UHDTV over the air on their multicast channels.
 Cable distribution of 4K UHDTV is very limited to a few live sporting events.
 The 2024 summer Olympics, NBCU's 4K HDR signal was available to all of the cable networks, satellite providers and online streaming platforms that carry NBC programming. You Tube made the Olympics available in 4K HDR for an additional \$9.99.

Many of the 4K HDR signals were down converted from the NHK 's Super Hivision 8K (7,680 x 4,320) HDR (HLG) format.

> NHK is now streaming 8K Super Hi-Vision in 80 Mbps.



Artificial Intelligence-Al Benefits and Challenges

In general, new technologies are usually greeted with fear and trepidation. This sign that was located in a New York hotel room. "This room is equipped with Edison Electric Light. Do not attempt to light with match. Simply turn the key on the wall by the door. The use of electricity for lighting is in no way harmful to health, nor does it affect the soundness of sleep."

This Room is Equipped With Edison Electric Light. Do not attempt to light with match. Simply turn key on wall by the door. The use of Electricity for lighting is in no way harmful to health, nor does it affect the soundness of sleep.

- AI has been greeted with similar concerns. Will AI take my job? Is the content created by AI protected by copyright and who owns it? Will AI be used to create deep fake content? How does a News Director determine if the content coming into the newsroom is real or a deep fake?
- One thing is certain, AI will change the Media workflow process in prereproduction, production, post-production and distribution.



□ AI voice cloning is being offered by many companies such as:

PlayHT <u>https://play.ht/voice-cloning/</u>

AI visual dialogue translation will speed the distribution of content to a global market.
 HeyGen can not only translate content to 40+ different languages, but also update the image to maintain lipsync. <u>https://www.heygen.com/video-translation</u>

 Adobe Podcast uses AI to enhance previously recorded audio content by eliminating background noise, audio level control, speech to text for rapid editing. <u>https://podcast.adobe.com/enhance#</u>

Adobe's popular Photoshop, Illustrator and Firefly have introduced AI into their products and have stated, "Adobe Won't Train AI Using Artists' Work".

Adobe FireFly AI can generate graphics based on a few words, such as "Astronauts on

Mars".



Adobe Photoshop has "Generative Fill" or "Object removal".





(Image credit: Adobe)

Lakewood Advisors LLC

- In addition to the benefits of AI, the technology can be used, in the hands of a bad actors, to create deep fakes images and videos that are harmful, lack accountability, and raise a number of ethical challenges.
- The ever-improving capabilities of AI have created a technology race between the maliciously generated content and the ability to detect and verify faked content. A number of companies have products that can aid in the detection of fake content. However, they can not provide a 100% accurate verification and can not replace through investigative research / reporting.
 - Fake video may have different: signal-to-noise ratios, frames rates, color spaces, inconsistent shadows, white balance, and missing frames compared to the original content.

AI Fake Detection Software

Reality Defender software has the ability to detect:

- Synthetic Images with an accuracy of 77.4 %
- Voice Clones with an accuracy of 91.7 %
- Video Manipulation with an accuracy of 97.5 %
- AI-Generated Text with an accuracy of 99.4%
- > Other modifications such as, Face swapping, Synthesized voice can be detected.

□ Video Clarity has the ability to:

Compare the original video source to that of the unknown video source and detects any changes. The software can run on dedicated hardware or in the cloud on Microsoft Azure or AWS EC2 instances.



Reality

Defender



Al Generated Video Images

At the 2024 NAB Conference, Dr. Hany Farid, Professor at the University of California, Berkeley, demonstrated how a single still image could be animated to speak by typing in a sentence.



Al Generated Video Images for News Reporting

Channel 1 AI



Legal Disclaimer

This presentation represents the views of its author. It is based on current public information that we consider reliable, but we do not represent it as accurate or complete, and it should not be relied on as such. We seek to update this presentation as appropriate, but it is published at irregular intervals as appropriate in the authors' judgment.

Lakewood Advisors, LLC professionals may provide oral or written market commentary or strategies to our clients that reflect opinions that are contrary to the opinions expressed in this report. We may also make investment decisions that are inconsistent with the views expressed in this report.

This presentation is not an offer to sell or the solicitation of an offer to buy any security. It does not constitute a personal recommendation or take into account the particular investment objectives, financial situations, or needs of individual clients. Clients should consider whether any advice or recommendation in this presentation is suitable for their particular circumstances and, if appropriate, seek professional advice, including tax advice.

No part of this presentation may be (i) copied, photocopied or duplicated in any form by any means or (ii) redistributed without the prior written consent of the author or Lakewood Advisors, LLC.

Logos of companies are included for identification only and do not reflect any endorsement by the trademark owner of the views expressed in this presentation.